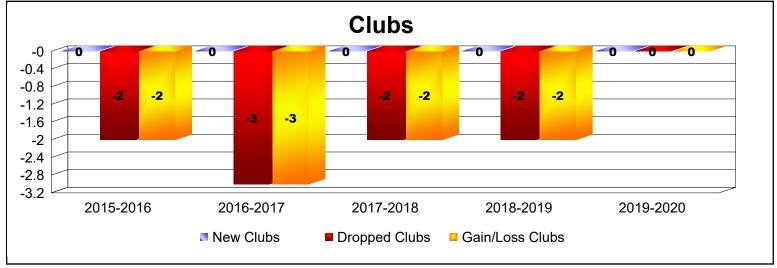
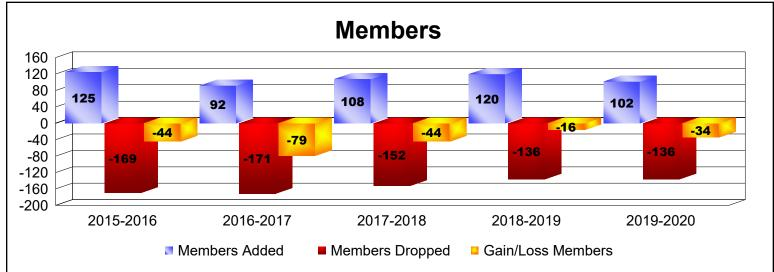
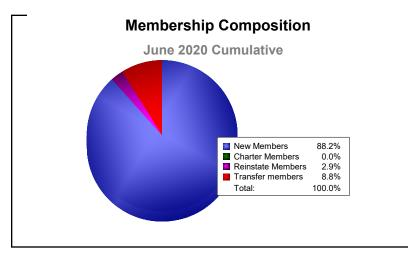
District 25 D

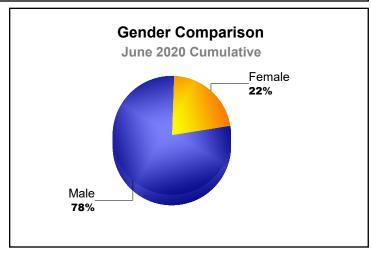
As of June 2020 Cumulative

Year	New Clubs	Dropped Clubs	Gain/ Loss Clubs	New Members	Charter Members	Reinstate Members	Transfer Members	Total Member Added	Total Members Dropped	Gain/ Loss Members
2015-2016	0	-2	-2	115	2	6	2	125	-169	-44
2016-2017	0	-3	-3	82	1	6	3	92	-171	-79
2017-2018	0	-2	-2	101	0	3	4	108	-152	-44
2018-2019	0	-2	-2	107	0	8	5	120	-136	-16
2019-2020	0	0	0	90	0	3	9	102	-136	-34
Average	0	-2	-2	99	1	5	5	109	-153	-43









MBR0065 Page 1 of 1 7/7/2020 3:39:11AM